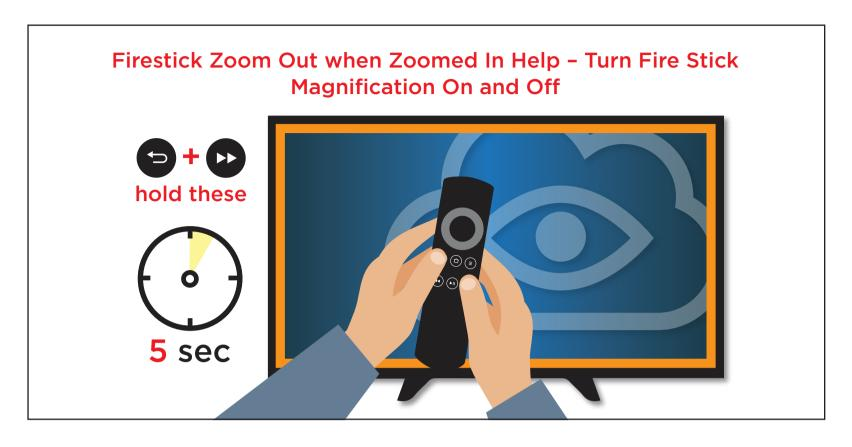
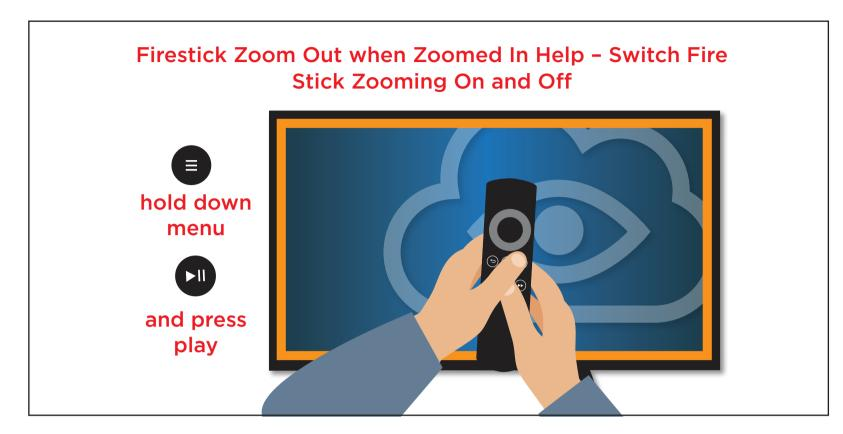
## Firestick Zoom Out: How to fix Fire TV Stick Zoomed In With Orange Accessibility Settings



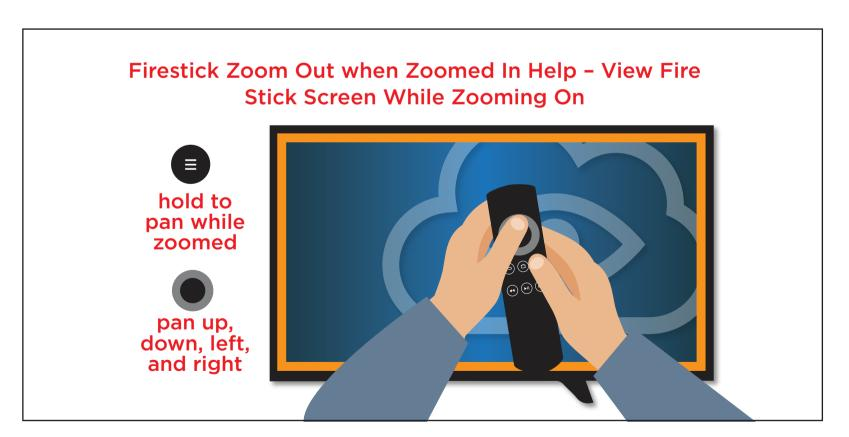
To turn the **Screen Magnifier** on or off, hold the **Back** (*not* Rewind) and **Fast Forward** buttons on the Firestick remote down at the same time. Please have patience while holding these both down, as it takes 3 to 5 seconds to switch.



If you wish, you can easily switch the **Firestick Zoom** feature on or off while the **Screen Magnifier** is enabled. Simply press the Play/Pause button at the same time that you are holding the menu button down to do so.



To zoom in or out while **magnification** and **zoom** are enabled, you can hold the **Menu button** down, then also tap either the **Fast Forward** (**zoom in**) or **Rewind** (**zoom out**) button.



To **Pan** around the screen while you have your **Firestick zoomed in**, hold the **Menu button** down, then use the **Ring button** to pan the image on the screen up, down, left, or right.



